

"In Focus"

Newsletter of the

Morgan Hill Photography Club

http://www.morganhillphotographyclub.org/

March 2014



Editor Susan Brazelton brzltn@garlic.com

Open Projector

Page 2

Member News

Page 3

New Focus Group

Page 4

Lunar Eclipse Shoot-out

Page 6

Gallery Shows

Page 7

April Image Critique

Page 8

New Member Orientation

Page 8

March Meeting Photo Share

Mix, match and meet new friends. That's what happens during the thirty minutes of image sharing that starts each meeting. As members and guests share their photos and something about themselves, the room fills with the positive energy of fun, friendship and photography.



















March Featured Photographer - Ken Brown

Ken is a charter MHPC member, who has been photographing for over sixty years. His vast portfolio of photographs includes landscapes, travel, nature,



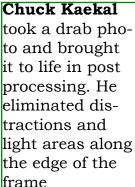
and people. Featuring the work of a member photographer at each general meeting was Ken's idea in the first place. He even made easels to help members display their works, and he will be glad to loan them to any future featured photographers.

"Open Projector"

Members were invited to submit one or two photographs that when shared, might help other photographers learn from their experience. Eleven photographers answered the call to explain where, why and how they took their images and then answer any questions. One of the best things about our club is the willingness of members to share with and help other photographers.



Arne Kalma showed two bird photographs from Ecuador, pointing out how important it is to get the eyes in focus.





David Fredericks showed race photos from Leguna Seca. For one, he positioned himself above the car and driver to gain an

unusual perspective.

Lucy Wilson converted a picture of her young daughter to black & white because



the girl's clothing was so colorful & bright.
Lucy wanted the emphasis to be on the girl, not her cloth-

ing. Adding a vignette to darken the edges helps keep the viewer's eye on the main subject.

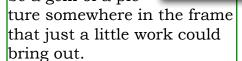
Richard Wilson emphasized



that it takes
patience to
photograph a
kids' party. Try
to use natural
window light
when indoors
and wait for

that priceless expression.

Larry Campbell cautioned people to look carefully at photos they are thinking of deleting. There could be a gem of a pic-





When photographing a football game, **Paul Sperry** lies on his stomach to get the shot.

The low perspective gives the viewer a feeling of being on the field with the players.

With a photograph of the very low water level in Chesbro Reservoir, **Susan Stillman** asked,



"Who's paying attention to the drought?" Environmental photography can be a very powerful voice. Dave Kutilek used a 10 stop neutral density filter to create a 30 second exposure that smoothed out ocean waves and clouds. He also showed how using



a fill flash can bring out detail in a bird; and how eliminating distracting bright spots in post processing can improve the quality of an already pretty good photograph.

New member **Lori McIntosh** shared a photo of a Golden Retriever backlit with warm, morning light. The dog fairly glowed! In



shooting animals, she said to be aware of the background and if you see something distracting, move the animal or change your own position. Animals are considered personal property and as such, require a release from the owner.

Mark Grzan needed a thirty second exposure very early in the morning to get a shot of waves breaking under a pier. The long exposure added a misty top to the smoothed out waves. He shot the pier at an angle to emphasize its length and to lead the viewer's

eye into the photo.
When taking long
exposures, if you
don't have a cable
release, set the selftimer to prevent
camera shake.





Member News & News for Members



Welcome to New Members Jack Herren Lori McIntosh John Muela

2014 Membership Total: 142 (so far)

Our City Forest is a small non-profit dedicated to inspiring and supporting citizens in the planting, caring and appreciation of the urban forest throughout Santa Clara County. They have an ongoing need for volunteer photographers who can capture the flavor of volunteer events (chiefly tree plantings on Saturday mornings) in a way that will inspire others to get involved. For each event they can use 1-2 volunteers and they sometimes have multiple events per day. If you are interested in supporting this worthwhile cause, check the Events Calendar (www.ourcityforest. org/volunteer/events) for upcoming events. This is an ongoing volunteer opportunity. REGIS-TRATION REQUIRED: Please email: plantingvolunteers@ourcityforest.org or call 408-829-1709 to sign up. Go TREES!

Executive Board

George Ziegler

President Web Master

Noella Vigeant

Program Director

Barbara Dawson

Treasurer

Nichole Larson

Membership & Marketing Director

Susan Brazelton

Past President Newsletter Editor

Rodney Myatt

Logistics Director

Barbi Kutilek

Shoot-out Chair

Mark Grzan Ali Adams

Members-at-large

Michael Sue BrownKorbel

Photo Diva

Noël Calvi Adjunct

All 2013 memberships expire on 21 March 2014

To maintain your continuing membership & be included in the send a \$20 check right now

"Morgan Hill Photography Club" 17145 Munro Way

Download the membership app off the club website

www.morganhillphotographyclub.org

2014 Dues Are Past Due

2014 Membership Directory & membership application

Morgan Hill, CA 95037

PHOTOGRAPHY CLUB

MHPC Logo Patch - \$5

New Member Orientation

Submitted by Lorraine Oback

Immediately prior to the April Meeting 6:00 - 6:45 Meet the Executive Board & learn how to get the most out of your club membership, including Facebook, Flickr Sites, Yahoo Forum, Shoot-outs, Gallery Shows, Focus Groups & the Website.

All members are welcome.



Logo Embroidery - \$10

Focus Groups Review

Focus Groups are self directing, with the members deciding where and when to meet and how they want to pursue their interest. Each group has a facilitator who is the contact person for the group and

helps organize the meetings and activities. If you are interested in joining a Focus Group (must be a member of the club), please contact the facilitator.

Compact Cameras - Dan Gregg: dwgdvm@aol.com

Learn all about all the cameras that are smaller than a DSLR.

Meets every other month on the second Thursday.

View P&S photos on the group's Flickr site:

http://www.flickr.com/groups/1605480@N21/

Lightroom - George Ziegler: George@gwzphotography.com

Learn how to use the many tools and modules in Adobe Lightroom 5.

Meets every third Thursday at 7:00pm

Macro Photography - Susan Brazelton: brzltn@garlic.com

Macro-ites are working on self-assigned projects.

View macro photos: http://www.flickr.com/groups/mhpc-macrofocusgroup/

Night Photography - Susan Brazelton: brzltn@garlic.com

Stay out after dark to paint with light and shoot the moon and stars.

View night photos on Flickr: http://www.flickr.com/groups/mhpc-night-focusgroup/



©Rov Hovev

©Andrea Bazely

iPhoneography - Michael Sue BrownKorbel: mbrownkorbel@yahoo.com

Members post smartphone photos on the group's Flickr page with information on the apps used to process the photos and turn them into works of art. No regular meetings. View Photos at: http://www.flickr.com/groups/1945737@N22/

Photographing People - Noella Vigeant: nvigeant@gmail.com Lots of practice sessions with natural light and studio set-ups. Contact Larry Campbell to join this group: Larrycam@pacbell.net

Designing Your Wordpress Website

If you are interested in this focus group, but have not yet started the process of a website, or if you started but fell behind.... no worries!! We have finished our 4 meeting intensive and will now be "starting over/reviewing" and at a MUCH slower pace. So join us!! Next meeting: Wednesday 19 March 7:00PM

Barbi Kutilek: BK@ImagesbyBK.com



Meeting topics include: hybrid presentations, audio, editing techniques, and basic camera settings, short videos, optimum shutter speed for video, and a survey of NLE (Non-linear editing) software. **Next meeting: Tuesday, 18 March 7:00PM** Topic: Produce a video that includes titles, transitions, and a soundtrack

NEW! - Print Focus Group Jack Yovanov: jack@yoracing.com



According to group facilitator **Jack Yovanov** the purpose of this new group is to guide members along a path to great prints and displays; along the way examining color space & resolution, post processing, monitor & printer calibration, printer & paper spects, and finally, mounting and framing the photos for display. The group will meet the first Monday of each month.

Next Meeting: Monday 7 April 2014 7:00PM

at the Morgan Hill LibraryTopics will include: Resolution, Color Space/Gamut, Bit Depth



Shoot-outs

Shoot-outs are a perfect opportunity to practice photography in an informal, social, and mutually supportive setting. Leaders often scout locations ahead of time to determine the best sites and the time of optimal light.

Historic Downtown Gilroy



©Bob Thompson

The Compact Camera Focus Group met for a walk-about in Gilroy, concentrating on the many old houses & buildings.



©Dan Gregg



©Roy Hovey



©Lennie Randall

Winter in Yosemite

Noël Calvi and Mark Grzan planned a three day adventure to the most beautiful of our national parks. They shot the fire fall off El Capitan, caught reflections in the Merced River, and stayed out after dark for moonlight and stars.



©Ram Gupta

©Barbi Kutilek





©Susan Muston

Light Painting I



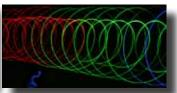
As a follow up to last October's program, "Introduction to Light Painting," fifteen people convened in Barbi and Dave Kutilek's backyard to play with light. That's right: PLAY! We created fire, water, orbs, and slinkies; wrote names in the air and lit up trees hidden in the dark.



©David Rosas



©David Fritts



©Andrea Bazely



©Roy Hovey

March Full Moon

The Night Photography Focus Group caravaned north to Parkway Lakes to capture the full moon as it rose over the foothills and then reflected its light in the wide expanse of Coyote Creek. The group ended the evening at El Toro Brewery to share and compare their photos.








View photos from all club shoot-outs at:

http://www.flickr.com/groups/mhphotoclubshoot-outs/

Shoot-outs cont...

Mark Your Calendar

mark rour Calenda





©David Fritts

Light Painting II

Monday March 24 7:15 PM - 9 PM Sunset is about 7:30PM.

We had so much fun Light Painting a few weeks ago, we're going to do it again! We will be doing orbs, ground "on fire", trees, vines, and a car... plus MORE!

Bring your lights if you have them. If you do not have lights, no worries, we will have lots of fun toys to play with. R.S.V.P: **Jean Myers** for location and directions: dosriosjean@gmail.com

Santa Cruz Horse Trail Ride - Henry Cowell State Park in Santa Cruz Sunday, 30 March 8:00AM - 3:00PM

Photograph horses and riders as they negotiate obstacles along 8 miles of trail through the redwoods.

Contact Barbi Kutilek for more information: BK@ImagesbyBK.com

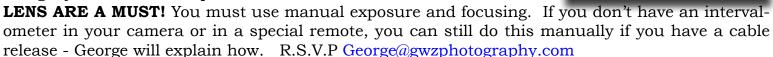
Eclipse of the Moon

Monday, April 14, 2014 8:30PM - 4:00AM (on the 15th)

George Ziegler is leading a shoot-out (weather permitting) to photograph a total lunar eclipse from the "astronomy" parking lot at Henry Coe State Park. You should arrive no later than 8:30PM to get a good spot and if you stay for the whole eclipse you won't be leaving until around 4:00AM. The maximum eclipse is about 45 minutes after midnight. Dress warmly, bring refreshments, snacks, chairs etc. - We will be there for a long time.

This would be a perfect time for those who are interested to take a series of images using an intervalometer that can later be stacked together in Photoshop to get an image that looks something like this:

Meet George at 6PM at his house, and he will explain how to take these images, including how to adjust your exposure during the sequence and get your camera setup. **A STURDY TRIPOD AND A WIDE-ANGLE**



Learn all about an eclipse at: http://www.astronomy.com/observing/sky-events/2014/02/watch-a-total-lunar-eclipse-april-15



Check the Club Website

www.morganhillphotographyclub.org

& the Yahoo Forum

https://groups.yahoo.com/neo/groups/MHphotoclub

for complete Calendar Information for last minute changes.

The theme for March is "Black & White"

Flickr

View all 5,164+ theme photos at: http://www.flickr.com/groups/mhphotoclub/

Monthly Flickr Theme Projects have been a club activity since the first month of its existence. All members are encouraged to join Flickr and post new photos each month. These don't have to be your best-ever-taken photos. They just need to be your interpretation of the theme. The purpose of the project is to encourage members to get out and shoot new photos, to rev up your creative juices, to stretch your boundaries.





©Kyrod Myatt

©Susan Muston

©Hillary Craig

2014 Flickr Themes

January - Pets February - Faces

March - B & W April - Insects May - Mission/Church

> June - Trains July - Statues

August - Musical Instrument September - Historical Places

October - Signage

November - Cemeteries

December - Through a Window

2014 Gallery Shows

"Antiques"

Venue: Morgan Hill House at Villa Mira Monte

Dates: 4 May - 29 June

Submissions are now being accepted.

Submission Deadline: Monday 31 March 2014

Refer to "Exhibition Guidelines" on the MHPC website for complete information

Artists' Reception: Friday, 9 May, 6:00PM - 8:00PM at Morgan Hill House



MACHINERY

Venue: Villa Mira Monte (VMM) Dates: 29 June - 24 August

Artists' Reception: Friday, 11 July 6:00PM - 8:00PM

at Morgan Hill House



After Dark" Venue: Centennial Recreation Center (CRC)

Dates: October - November



Next Meeting

Wednesday, 2 April 2014 7:00PM

Centennial Recreation Center

(Multi-Purpose Room)

New Member Orientation

6:00 - 6:45

All members are invited

Learn how to get the most out of your club membership: shoot-outs, community projects, focus groups, gallery shows & more...

Learn how to use our online resources. (Flickr, Yahoo, Facebook & the website)

Print Critique by Hal Geren

In general Hal will speak to impact, composition & technical proficiency of each image.

The critique is designed to be a learning experience
with emphasis on how images might be improved.

Club members are invited to submit one or two images, in digital format, to be projected on the large screen. The member <u>also needs to bring a print</u> of the same image to the meeting to be put on display. There is a limit of thirty images, so get yours in early.

\$1 per submitted image (paid at check-in)

Submission Process

Digital Images: The submitted image(s) must:

be a **jpeg file** and be

at least 1920 pixels on the longer side

Undersized images will be disqualified.

Rename the image file as follows: The file name should start with the club member's name e.g. "ClubMember"; followed with an underscore "_"; then two digits representing the order in which you want the image(s) projected (e.g. 01 or 02). The complete file name should look something like this:

ClubMember_01.jpg

Submit your images to:

submissions@morganhillphotographyclub.org

Submission deadline is Midnight, 30 March

Display Prints:

In addition to submitting a digital image you must bring a print of the digital image to be placed on display. The print must be mounted or matted and not bigger than 16 inches on any side. Do not bring images in frames or behind glass. The print needs to be exactly like the projected image in aspect ratio, cropping, and digital processing.